

University of the Virgin Islands CIRP Freshman Survey 2014 Results

First-time, Full-time Freshmen

University of the Virgin Islands N=250

Public 4yr Colleges-low selectivity N=14,801

INCOMING FIRST YEAR STUDENTS

The CIRP Freshman Survey (TFS) collects important information on what your incoming students are like before they experience college. Key sections of the survey examine:

- College admissions decisions
- Financing college
- High school experiences and behaviors
- Knowledge, skills and abilities
- Expectations for college-major and career
- Expectations for college life



Table of Contents

Demographics

Sex and Race/Ethnicity
Distance from Home
Type of High School

College Admissions Decisions

College Applications
Accepted/Attending First Choice
Reasons for Attending College
Reasons for Attending *This* College

Financing College

Economic Situation
Educational Expenses
Ability to Finance Education

High School Experience

Academic Preparation
Habits of Mind Construct
Pluralistic Orientation
Academic Self-Concept
Civic Engagement
Health and Wellness

Knowledge, Skills and Abilities

Expectations for College-Major and Career

Expectations for College Life



A Note about CIRP Constructs

We use the CIRP Constructs throughout this PowerPoint to help summarize important information about your students from the TFS.

Constructs statistically aggregate the results from CIRP questions that tap into key aspects of the college experience. They focus on student traits and institutional practices contributing to students' academic and social development.

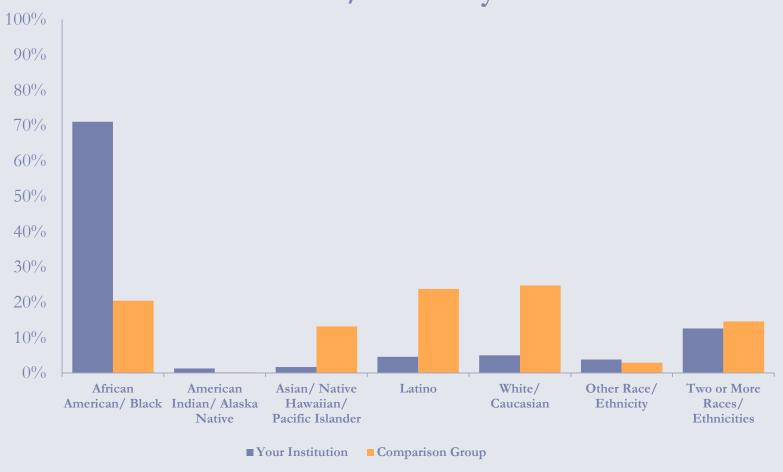


SEX



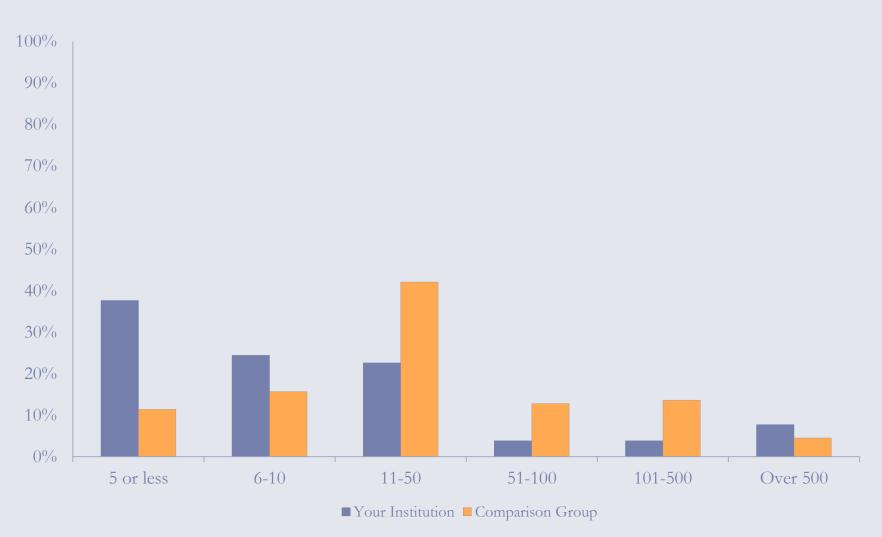


Race/Ethnicity



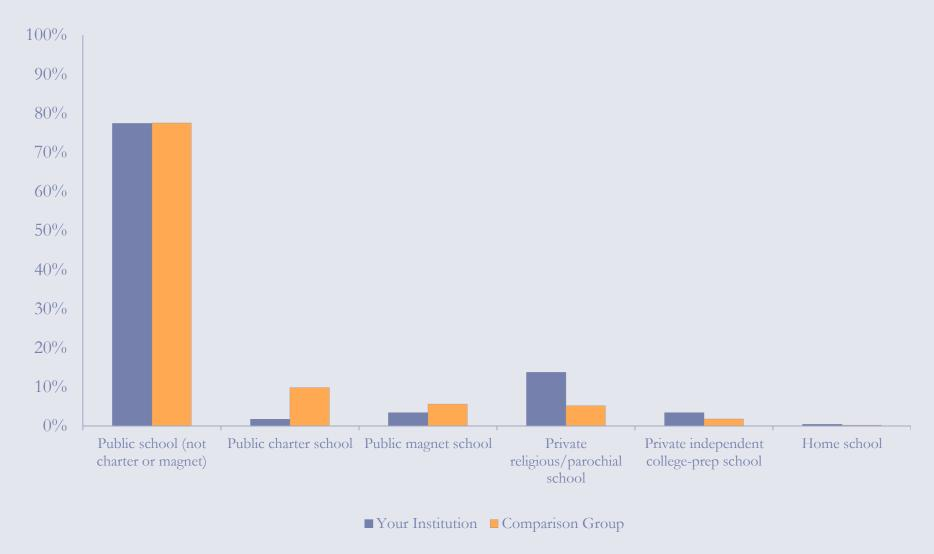


How many miles is this college from your permanent home?





From what kind of high school did you graduate?





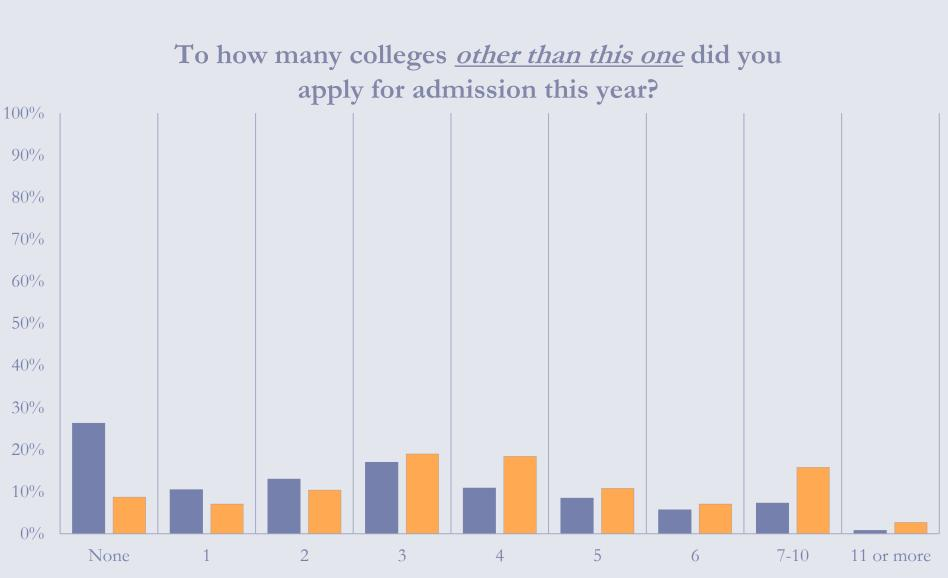


College Admissions Decisions

Many factors impact incoming students' college choice, including the benefits they see in attending college and considerations about which specific college to attend.



College Admissions Decisions



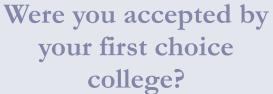
Comparison Group

■ Your Institution

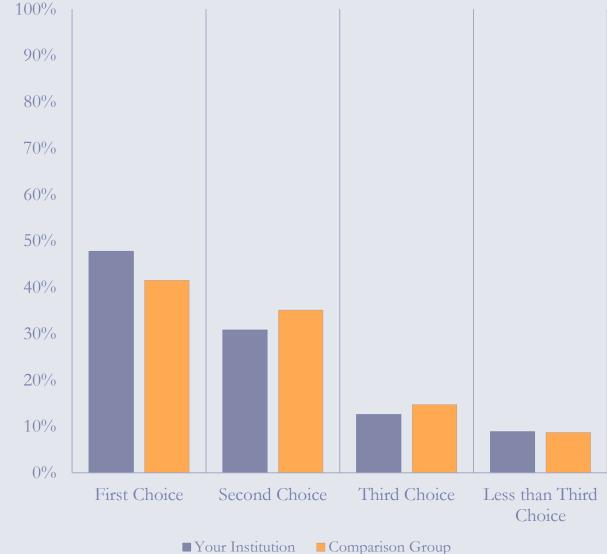


College Acceptance

Is this college your ...









In deciding to *go to college*, how important to you was each of the following reasons?



Somewhat Important

Somewhat Important

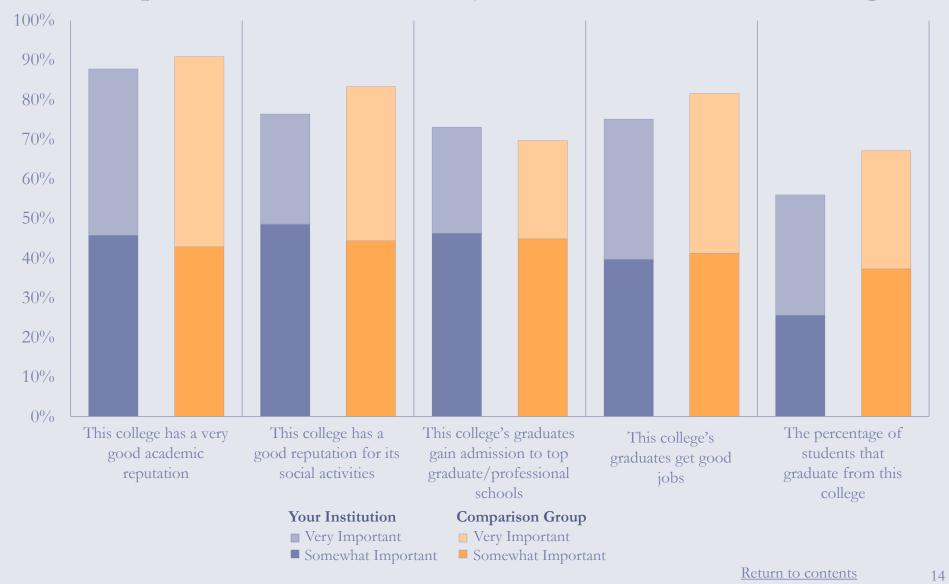


In deciding to *go to college*, how important to you was each of the following reasons?





How important was each reason in your decision to attend this college?



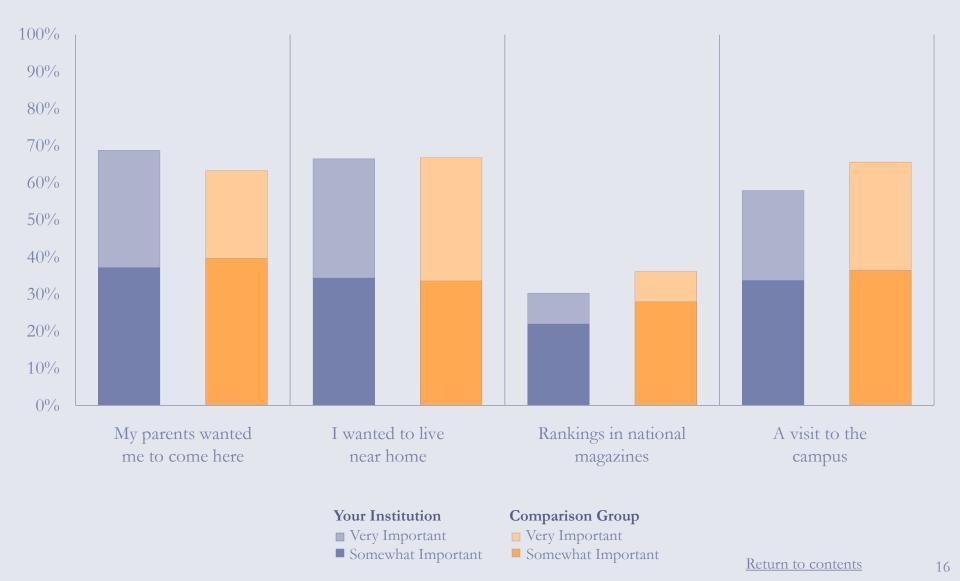


How important was each reason in your decision to attend this college?





How important was each reason in your decision to attend this college?







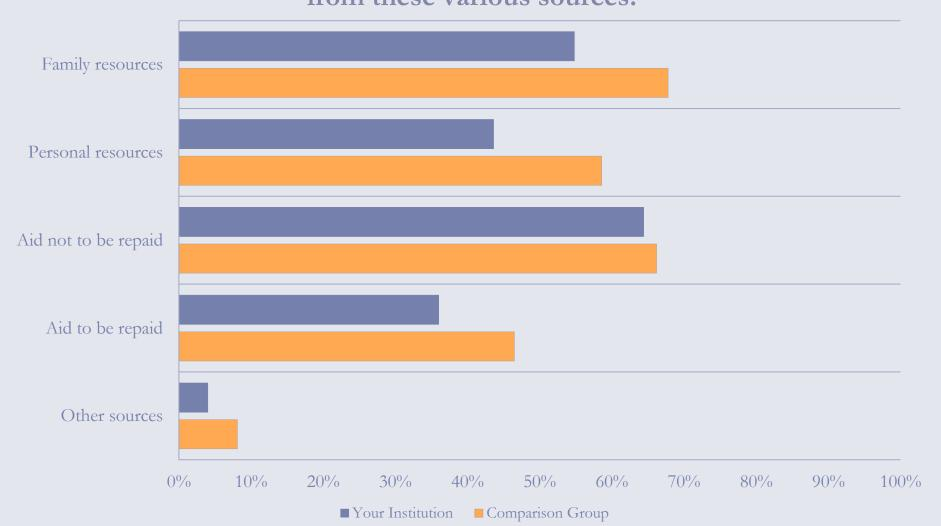
Financing College

Economic factors play an important role in students' decisions about college.



Financing College

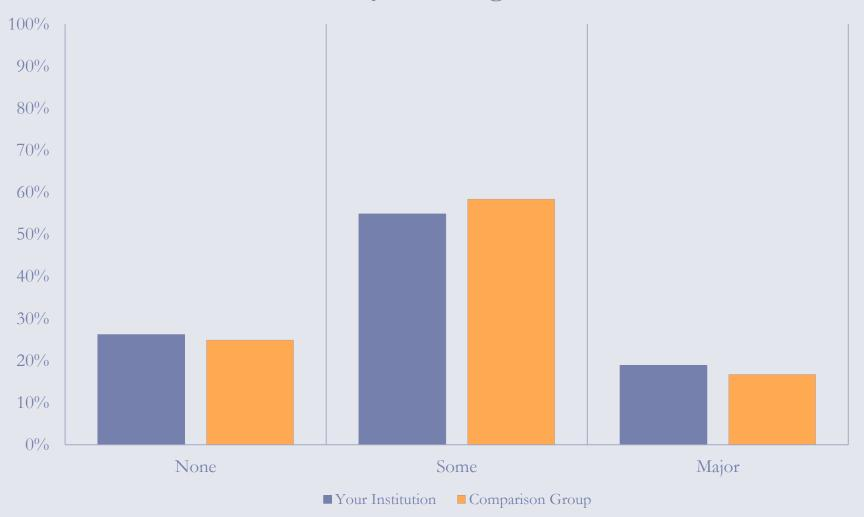
The percentage of students with at least some funds from these various sources.





Financing College

Do you have any concern about your ability to finance your college education?



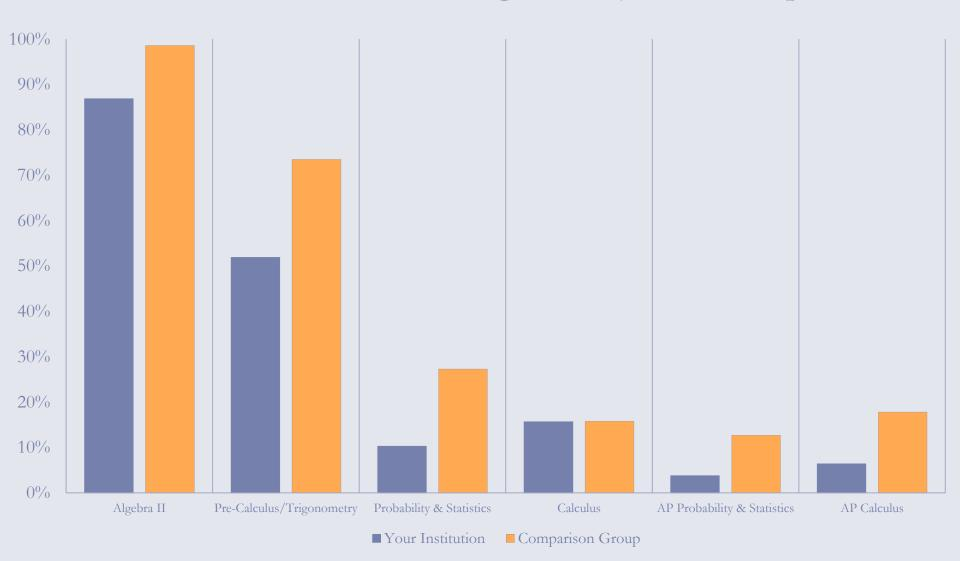




Understanding students' established behaviors in high school helps foster skills, knowledge and abilities in the curriculum and co-curriculum.

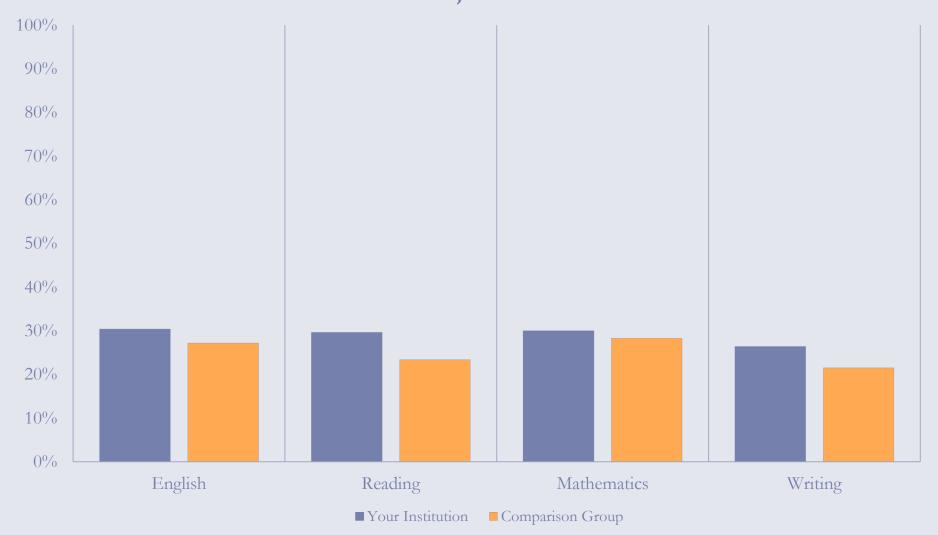


Please mark which of the following courses you have completed?



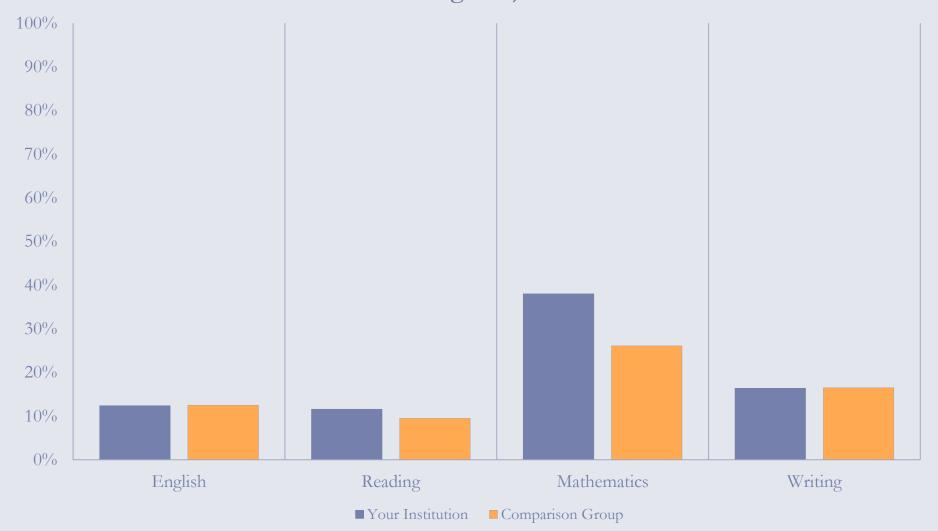


Have you <u>had</u> any remedial work in any of the following subjects?





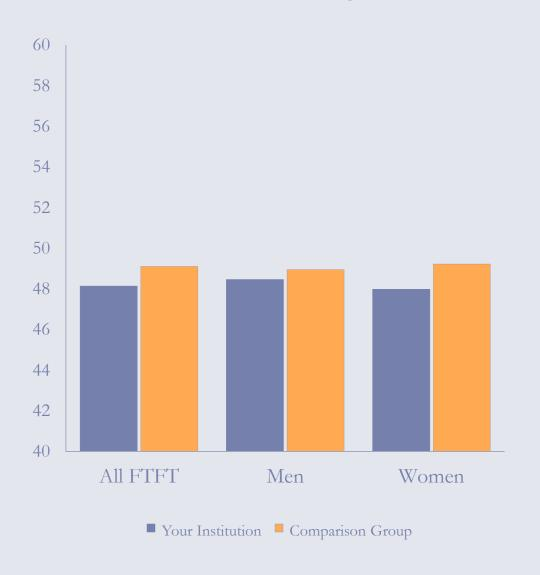
Do you feel you <u>will need</u> any remedial work in any of the following subjects?





Habits of Mind

Habits of Mind is a unified measure of the behaviors and traits associated with academic success. These learning behaviors are seen as the foundation for lifelong learning.



- Support your opinion with logical argument
- Seek solutions to problems and explain them to others
- Seek alternative solutions to a problem
- Evaluate the quality or reliability of information you received
- Ask questions in class
- Take a risk because you felt you had more to gain
- Seek feedback on academic work
- Explore topics on your own, even though it was not required for a class
- Accept mistakes as part of the learning process
- Revise your papers to improve your writing
- Look up scientific research articles and resources



Pluralistic Orientation

Pluralistic Orientation measures skills and dispositions appropriate for living and working in a diverse society.

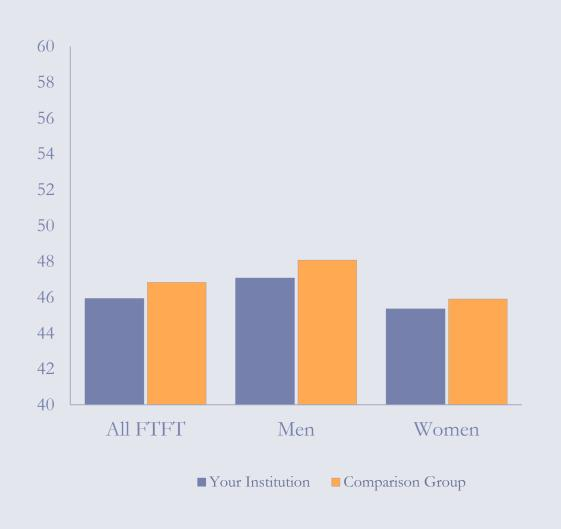


- Tolerance of others with different beliefs
- Ability to work cooperatively with diverse people
- Ability to discuss and negotiate controversial issues
- Openness to having my views challenged
- Ability to see the world from someone else's perspective



Academic Self-Concept

Self-awareness and confidence in academic environments help students learn by encouraging their intellectual inquiry. *Academic Self-Concept* is a unified measure of students' beliefs about their abilities and confidence in academic environments.

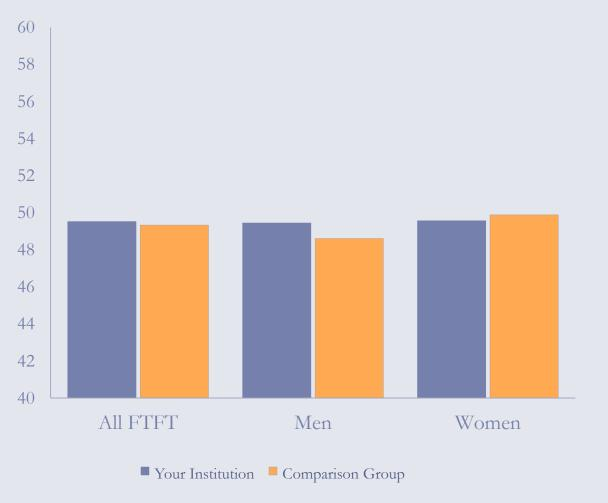


- Self-rated academic ability
- Self-rated mathematical ability
- Self-rated self-confidence (intellectual)
- Self-rated drive to achieve



Civic Engagement

Engaged citizens are a critical element in the functioning of our democratic society. Civic Engagement measures the extent to which students are motivated and involved in civic, electoral and political activities.

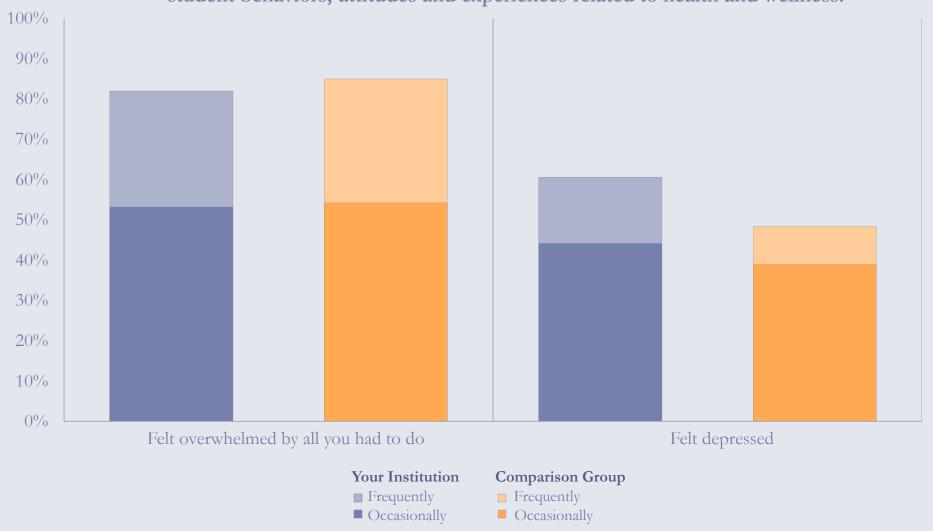


- Publicly communicated your opinion about a cause
- Worked on a local, state, or national political campaign
- Demonstrated for a cause
- Keeping up to date with political affairs
- Influencing social values
- Helped raise money for a cause or campaign
- Performed volunteer work



Health and Wellness

Students' physical and emotional well-being can affect many important aspects of the student experience including academic performance and persistence. These items gauge student behaviors, attitudes and experiences related to health and wellness.





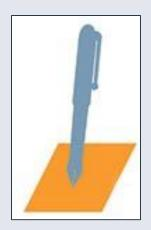
Health and Wellness

Do you have any of the following disabilities or medical conditions?



Return to contents





These items illustrate students' views of their academic skills and abilities.

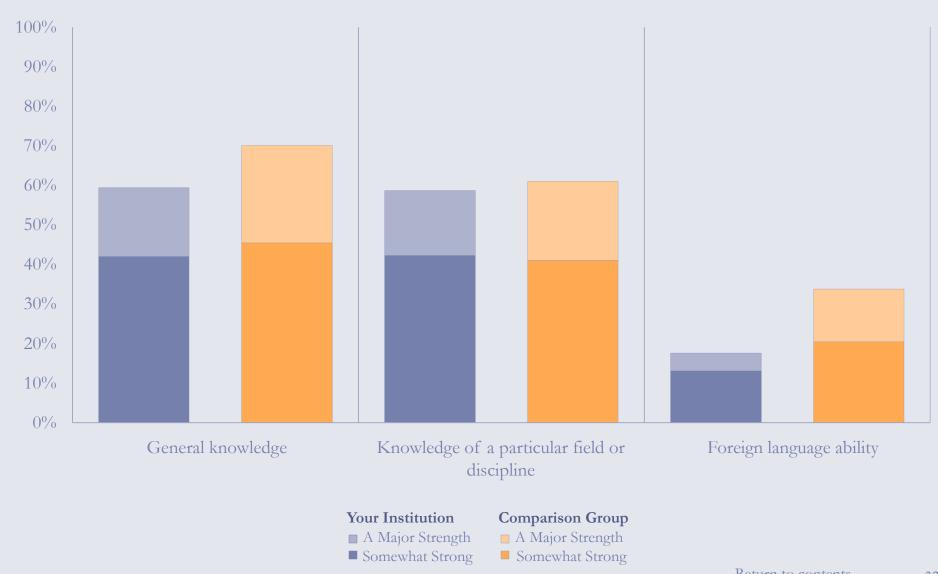


At this institution, which course placement tests have you taken in the following subject areas:





Think about your current abilities and tell us how strong or weak you believe you are in each of the following areas:



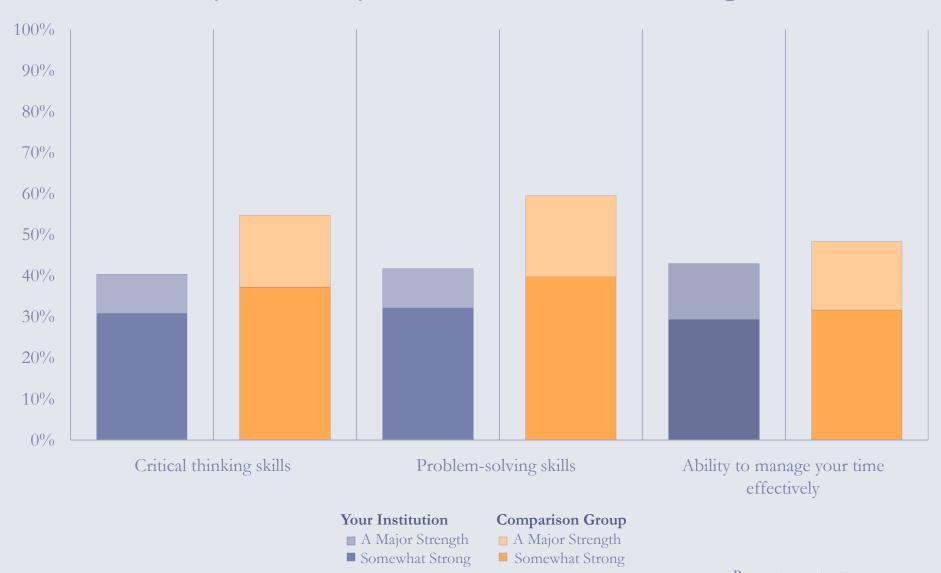


Think about your current abilities and tell us how strong or weak you believe you are in each of the following areas:



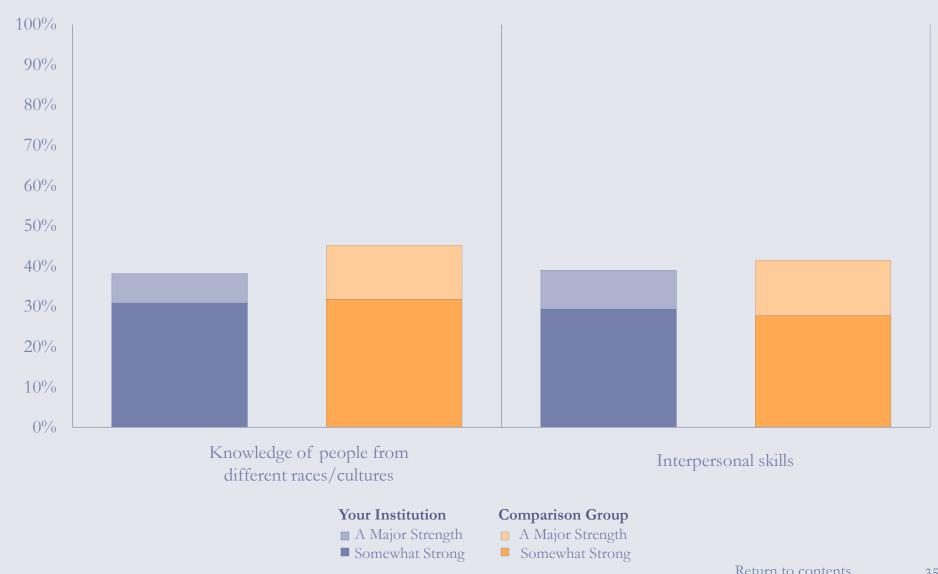


Think about your current abilities and tell us how strong or weak you believe you are in each of the following areas:





Think about your current abilities and tell us how strong or weak you believe you are in each of the following areas:







Expectations for College: Major and Career

Understanding students' intended majors and career aspirations helps them plot an intentional and meaningful course of study.



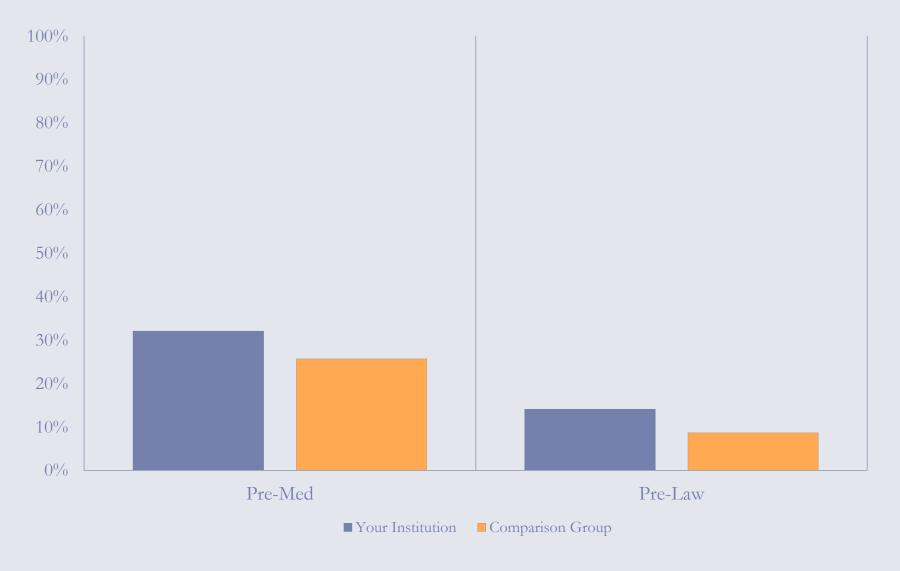
Expectations: Major

Please indicate your intended major.

	Your <u>Inst</u>	Comp Group		Your <u>Inst</u>	Comp Group
Agriculture	0.0%	0.3%	Fine Arts	0.0%	3.4%
Biological & Life Sciences	12.3%	10.1%	Mathematics or Computer Science	3.9%	4.9%
Business	22.4%	13.4%	Physical Science	0.0%	1.6%
Education	8.3%	5.8%	Social Science	4.8%	10.0%
Engineering	7.9%	6.8%	Justice and Security	7.9%	4.9%
English	0.9%	1.2%	Library Science	0.0%	0.1%
Health Professions	21.5%	18.8%	Other Non-technical	0.9%	1.7%
History or Political	0.0%	2.0%	Undecided	4.8%	9.2%
Science Arts & Humanities	4.4%	5.8%			



Expectations: Major Do you consider yourself Pre-Med or Pre-Law?





Expectations: Career

Please indicate your intended career.

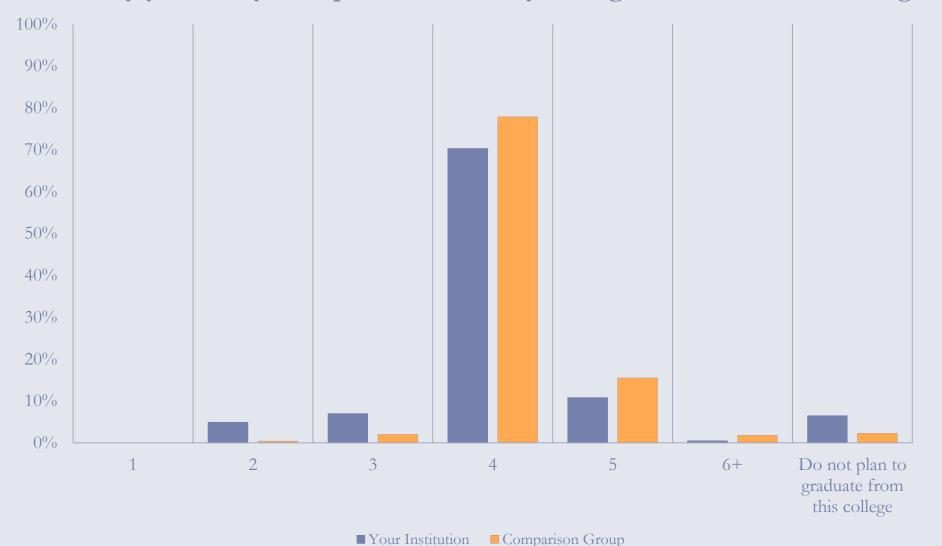
Agriculture/Natural Resources	Your Inst 1.0%	Comp Group 1.1%	Health Professional	Your <u>Inst</u> 8.2%	Comp Group 10.5%
Artist	3.1%	8.6%	Homemaker/Stay-at-Home Parent	0.5%	1.3%
Business	13.8%	11.2%	Information Technology Professional	2.6%	3.6%
Business (Admin Assistant)	0.5%	0.5%	Lawyer	1.5%	1.9%
Clergy	0.0%	0.5%	Military	2.1%	1.4%
College Faculty	0.0%	0.3%	Nurse	4.1%	5.5%
Communications	0.5%	1.8%	Research Scientist	2.6%	1.6%
Doctor (MD or DDS)	7.2%	7.2%	Service Industry	0.5%	0.7%
Education	11.3%	6.3%	Skilled worker	0.0%	1.5%
(elementary/secondary) Engineer	3.6%	3.8%	Social/Non-Profit Services	17.9%	6.4%
Government	4.1%	5.2%	Other	11.3%	11.2%

Return to contents



Expectations: Time to Degree

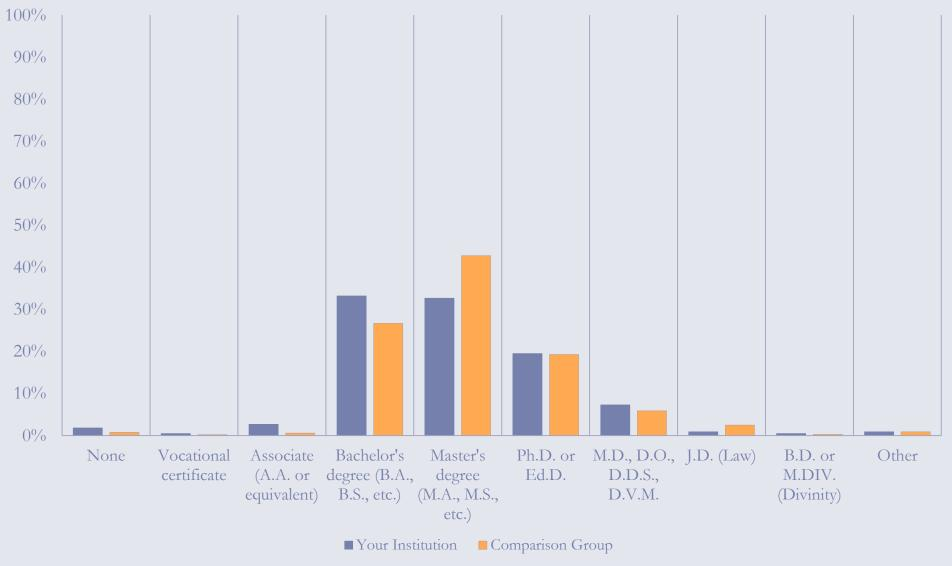
How many years do you expect it will take you to graduate from this college?





Expectations: Degree Aspirations

What is the highest academic degree that you intend to attain?



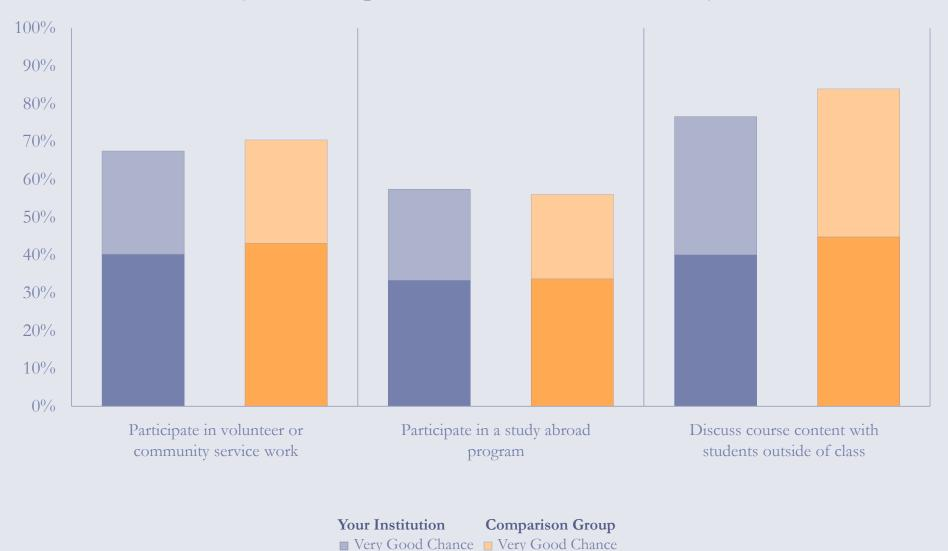




Understanding students' expectations helps provide opportunities for students to grow intellectually, interpersonally and affectively.



What is your best guess as to the chances that you will:

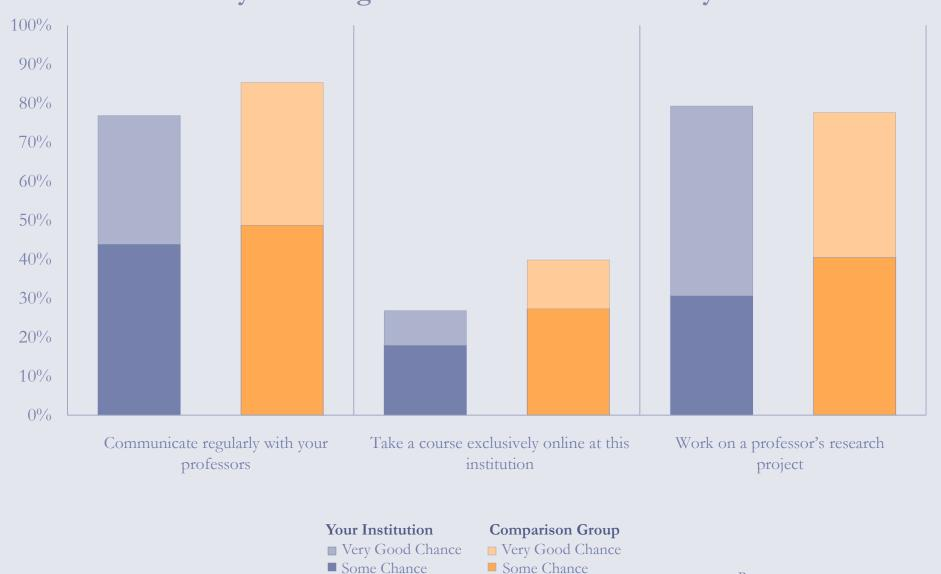


■ Some Chance

■ Some Chance



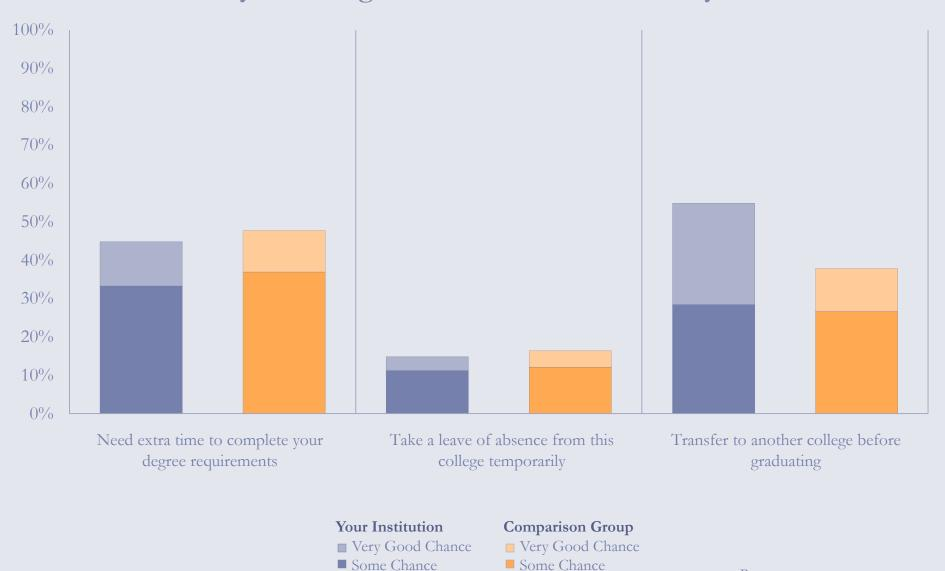
What is your best guess as to the chances that you will:



■ Some Chance



What is your best guess as to the chances that you will:





The more you get to know your students, the better you can understand their needs.

For more information about HERI/CIRP Surveys

The Freshman Survey
Your First College Year Survey
Diverse Learning Environments Survey
College Senior Survey
The Faculty Survey

Please contact: heri@ucla.edu (310) 825-1925 www.heri.ucla.edu