

University of the Virgin Islands CIRP Freshman Survey 2022 Results

- ► First-time, Full-time Freshmen
- ► University of the Virgin Islands
- ► N=54
- ► All HBCU Institutions
- ► N=1,194

INCOMING FIRST-YEAR STUDENTS

The First Year is Important...

The CIRP Freshman Survey (TFS) collects important information on what your incoming students are like before they experience college. Key sections of the survey examine the following:

- College choice
- Financing college
- High school experiences
- College Preparation
- Expectations for college: major and career
- Expectations for college life
- Recruitment and orientation
- ► COVID-19 pandemic

/2

Table of Contents

Demographics

- Gender Identity
- Race/Ethnicity
- Distance from Home

College Choice

- College Applications
- •College Choice
- •Reasons for Attending College
- •Reasons for Attending *This* College

Financing College

- Funding Sources
- Financial Aid
- •Ability to Finance Education

High School Experiences

- Academic Preparation
- Habits of Mind
- Pluralistic Orientation
- Academic Self-Concept
- Civic Engagement
- Health and Wellness

College Preparation

- AP Exam Scores
- •Previous College Coursework

Expectations for College: Major and Career

- •Intended Major
- •Pre-Med or Pre-Law
- •Intended Career
- •Time-to-Degree
- Degree Aspirations

Expectations for College Life

- •Civic & Campus Engagement
- Academic Engagement
- Political Behaviors

Recruitment and Orientation

Admissions and Enrollment

On-Campus Housing, Academic Advising, and Orientation

COVID-19 Pandemic

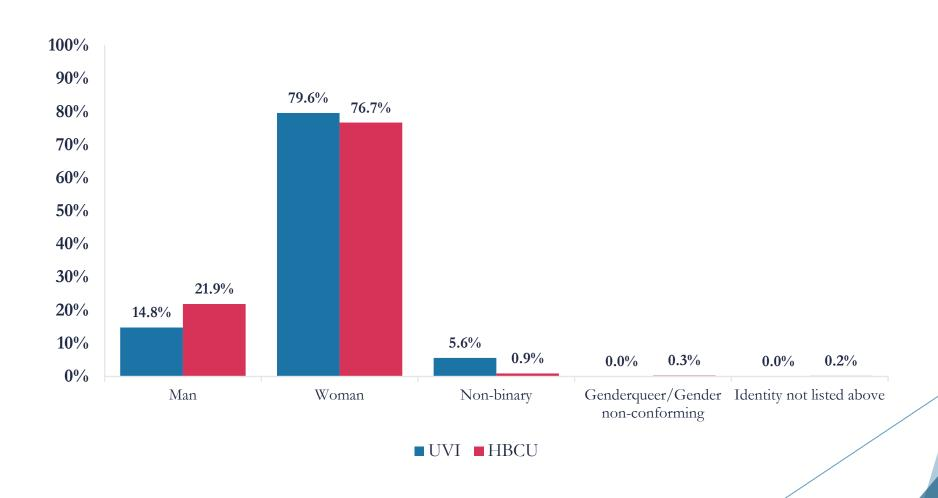
Sources of Stress

A Note about CIRP Constructs

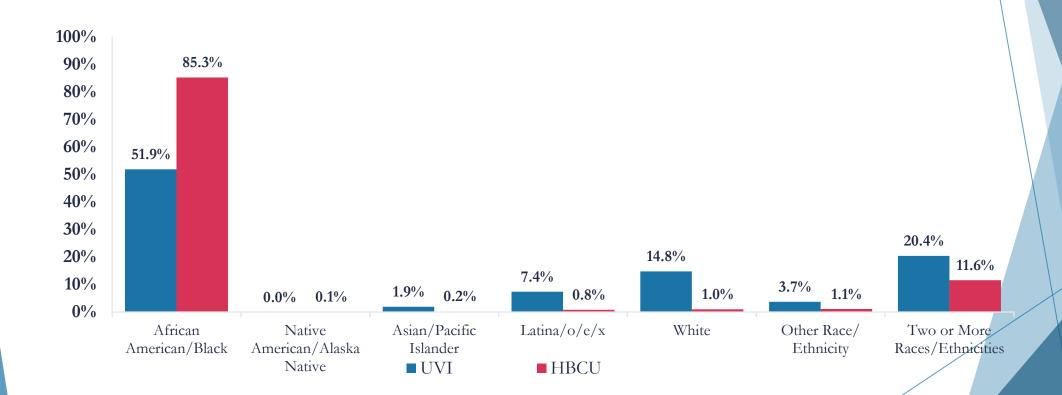
We use the CIRP Constructs throughout this PowerPoint to help summarize important information about your students from the TFS.

Constructs statistically aggregate the results from CIRP questions that tap into key aspects of the college experience. Constructs focus on student traits and institutional practices contributing to students' academic and social development.

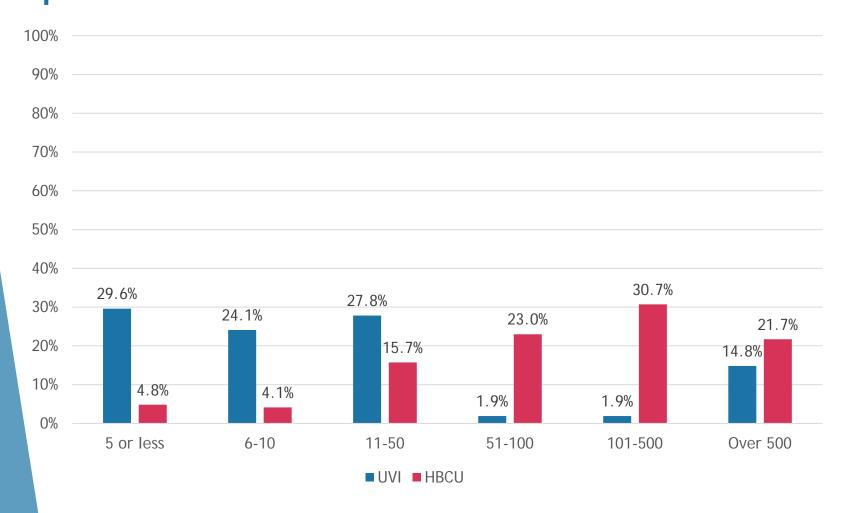
Gender Identity



Race and Ethnicity



How many miles is this college from your permanent home?



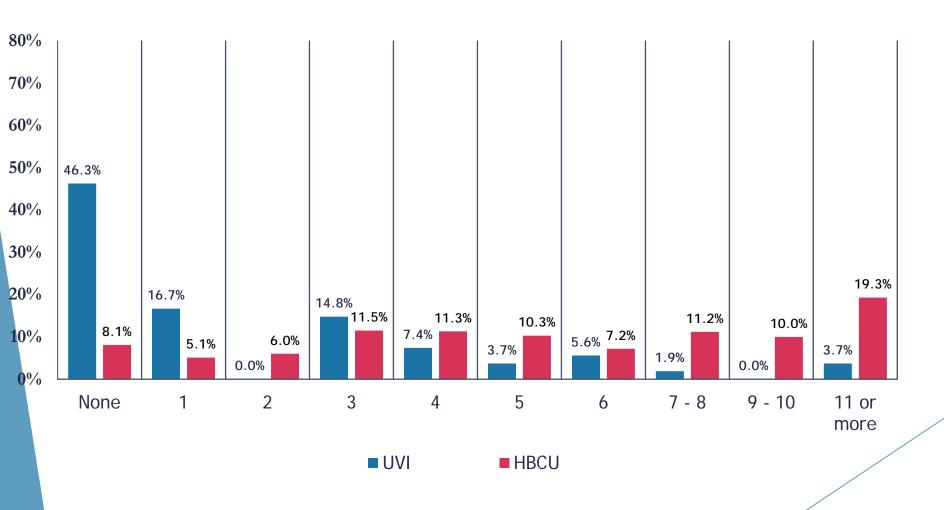
College Choice

Many factors impact incoming students' college choice, including the benefits they see in attending college and considerations about which particular college to attend.



College Applications

To how many colleges <u>other than this one</u> did you apply for admission this year?

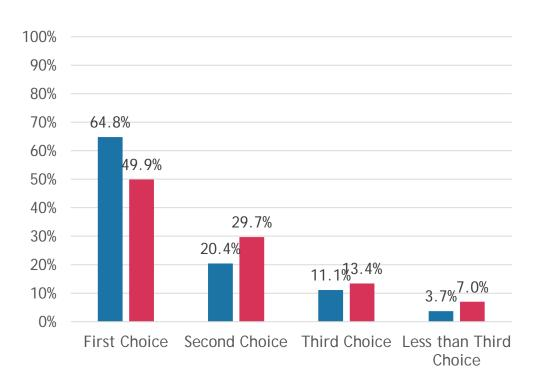


Were you accepted by your firstchoice college?

Yes: 88.9%

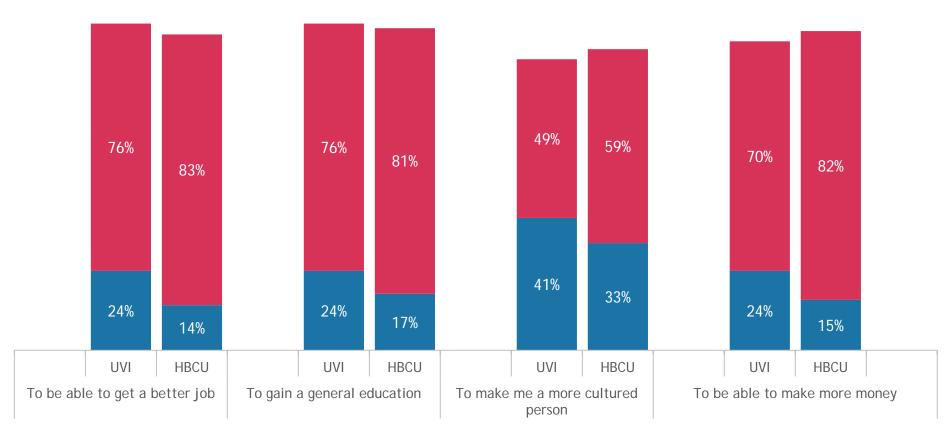
No: 11.1%

Is this college your...

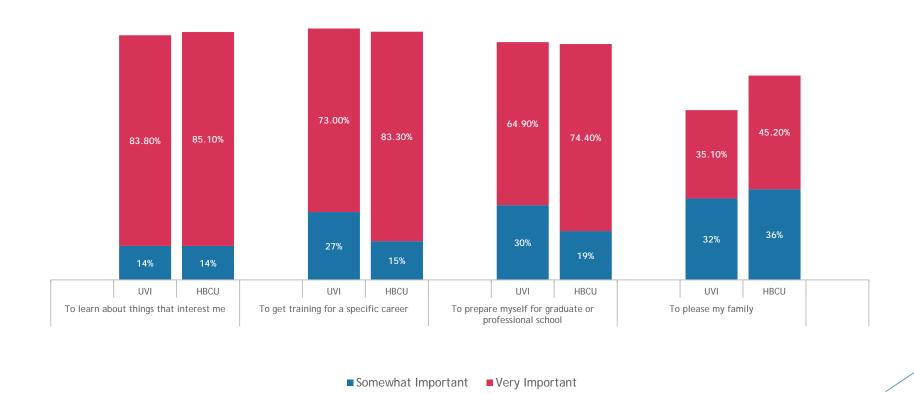


Reasons for Attending College

In deciding to *go to college*, how important to you was each of the following reasons?

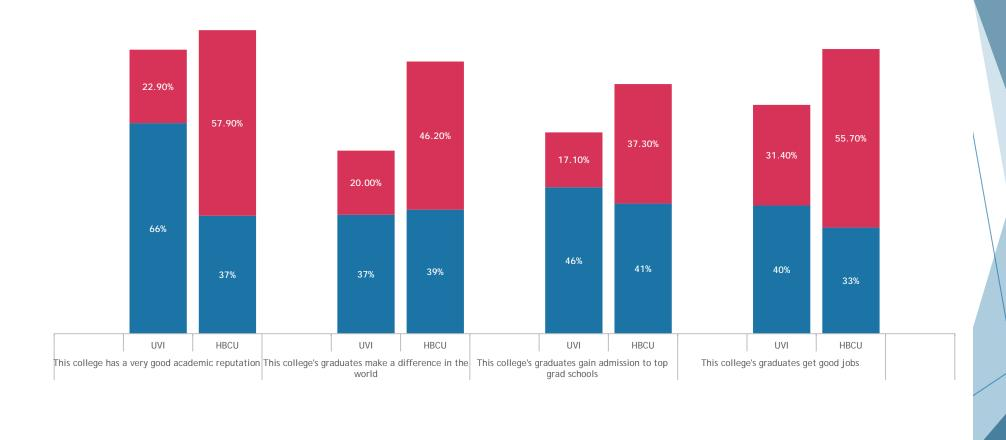


In deciding to *go to college*, how important to you was each of the following reasons?



Reasons for Attending This College

How important was each reason in your decision to attend *this college*?



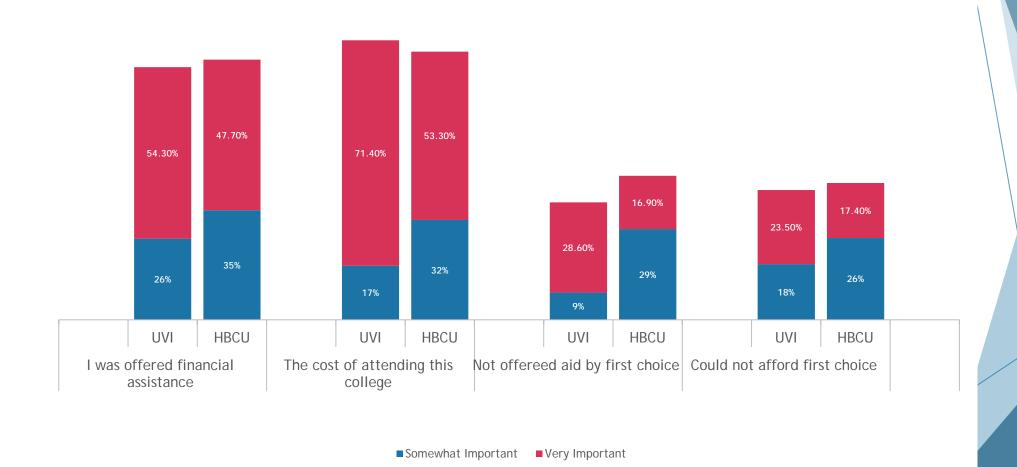
■Somewhat Important

2022 The Freshman Survey

■ Very Important

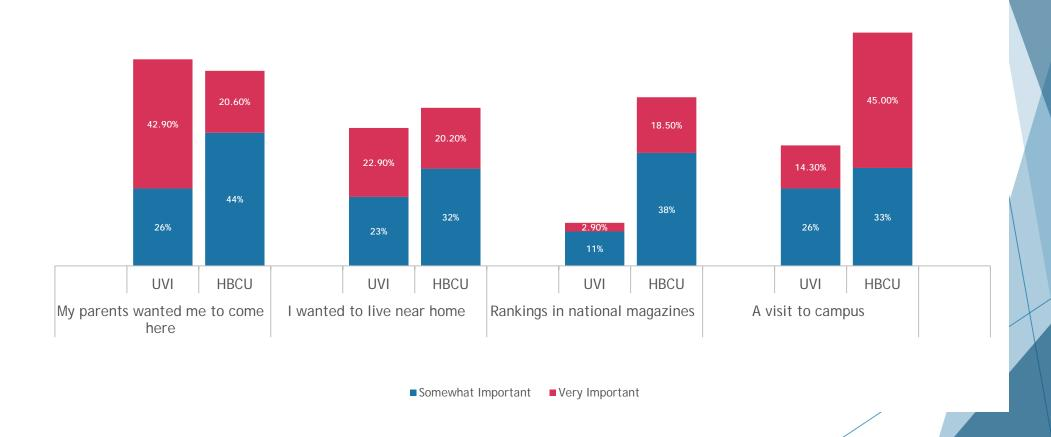
Reasons for Attending This College

How important was each reason in your decision to attend *this college*?



Reasons for Attending This College

How important was each reason in your decision to attend *this college*?

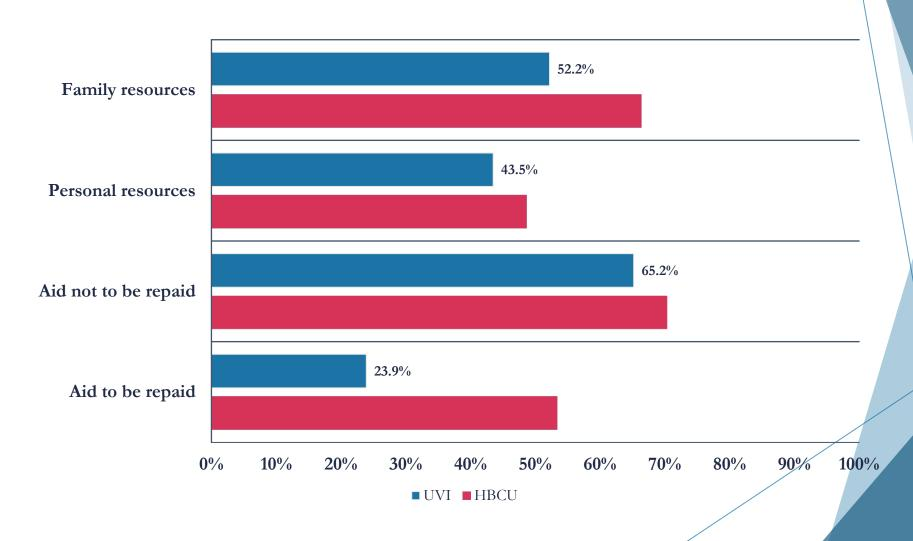




Economic factors play an important role in students' decisions about college.

Funding Sources

Students' first-year funding sources:

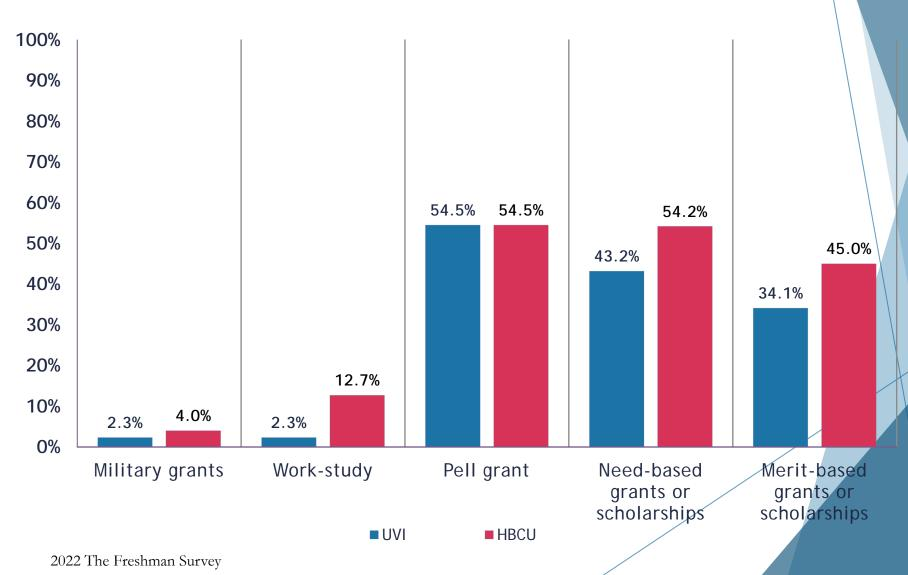


2022 The Freshman Survey

Return to contents 17

Financial Aid

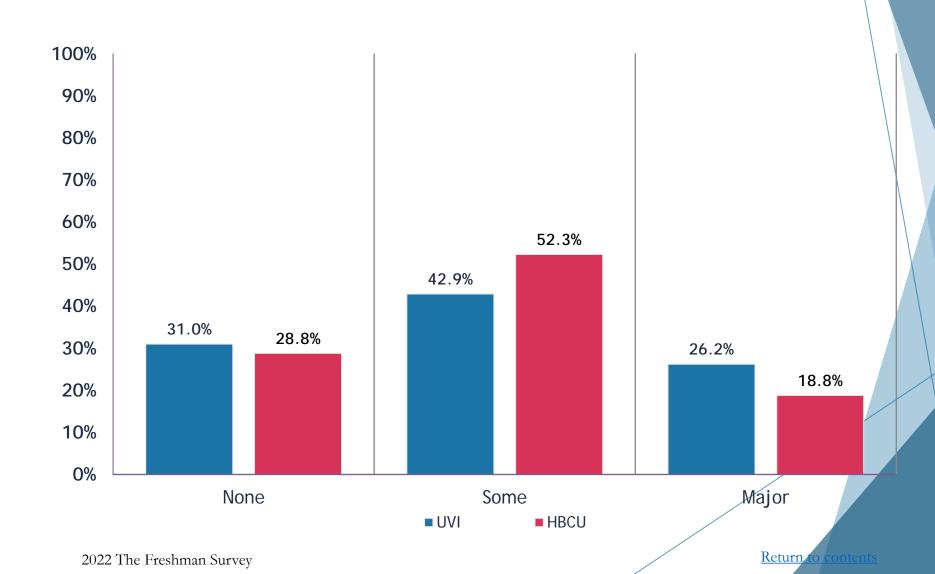
Did you receive any of the following forms of financial aid?



18

Ability to Finance Education

Do you have any concern about your ability to finance your college education?



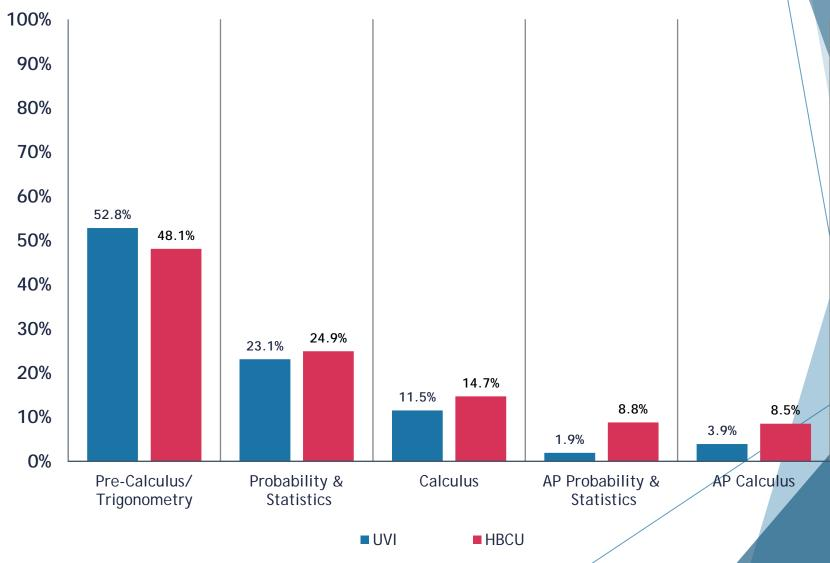


Understanding students' established behaviors in high school helps foster skills, knowledge, and abilities in the curriculum and co-curriculum.



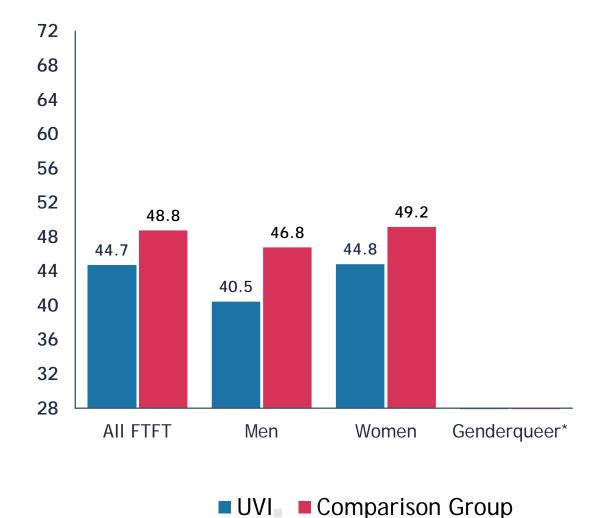
Academic Preparation

Please mark which of the following courses you have completed.



Habits of Mind

Habits of Mind is a unified measure of the behaviors and traits associated with academic success. These learning behaviors are seen as the foundation for lifelong learning.



Construct Items

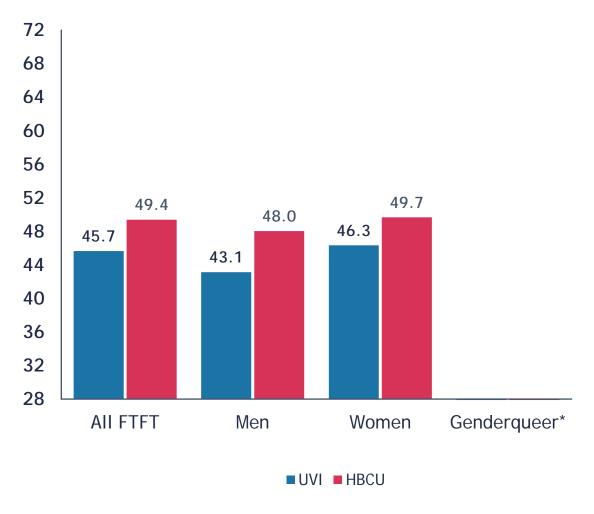
- Seek solutions to problems and explain them to others
- Support your opinions with a logical argument
- Look up scientific research articles and resources
- Accept mistakes as part of the learning process
- Explore topics on your own, even though it was not required for a class

Data are included if your campus has an n>=5.

^{*} Includes non-binary, genderqueer, gender non-conforming, identity not listed above.

Pluralistic Orientation

Pluralistic Orientation measures skills and dispositions appropriate for living and working in a diverse society.



Construct Items

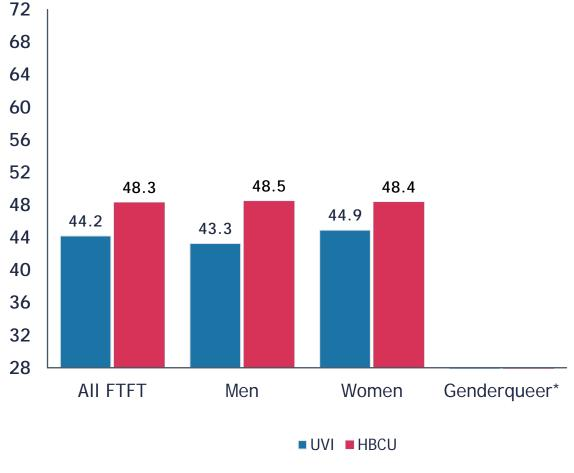
- Ability to see the world from someone else's perspective
- Tolerance of others with different beliefs
- Openness to having my own views challenged
- Ability to discuss and negotiate controversial issues
- Ability to work cooperatively with diverse people

Data are included if your campus has an n>=5.

^{*} Includes non-binary, genderqueer, gender non-conforming, identity not listed above.

Academic Self-Concept

Self-awareness and confidence in academic environments help students learn by encouraging their intellectual inquiry. *Academic Self-Concept* is a unified measure of students' beliefs about their abilities and confidence in academic environments.



Construct Items

- Self-rated academic ability
- Self-rated mathematical ability
- Self-rated self-confidence (intellectual)
- Self-rated drive to achieve

Data are included if your campus has an n>=5.

^{*} Includes non-binary, genderqueer, gender non-conforming, identity not listed above.

Civic Engagement

Engaged citizens are a critical element in the functioning of our democratic society. *Civic Engagement* measures the extent to which students are motivated and involved in civic, electoral, and political activities.



Construct Items

- Demonstrated for a cause (e.g., boycott, rally, protest)
- Performed volunteer work
- Helped raise money for a cause or campaign
- Publicly communicated my opinion about a cause (e.g., blog, email, petition)
- Influencing social values
- Keeping up to date with political affairs

Data are included if your campus has an n>=5.

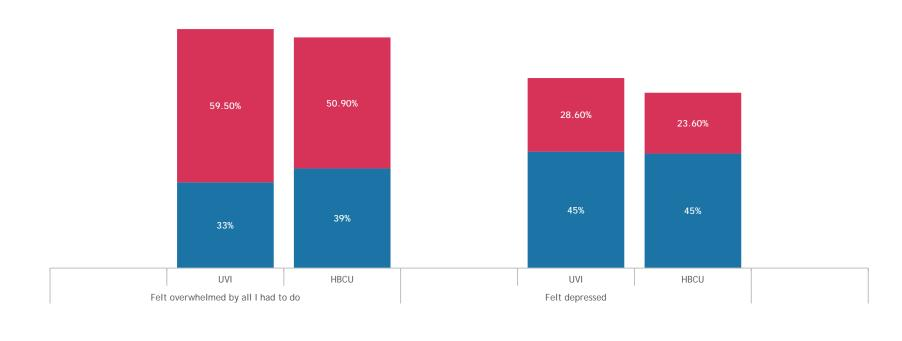
2022 The Freshman Survey Return to contents 25

^{*} Includes non-binary, genderqueer, gender non-conforming, identity not listed above.

Health and Wellness

Students' emotional well-being can affect many important aspects of the student experience including academic performance and persistence.

In the past year, how often have you:



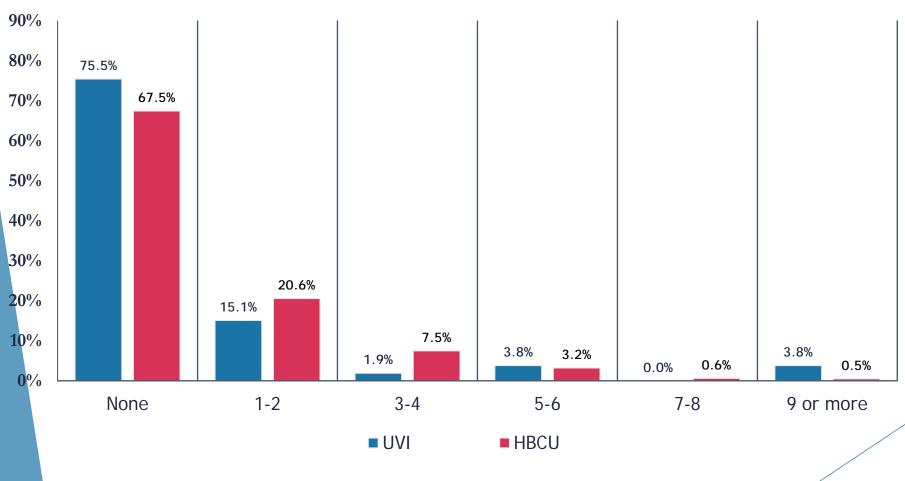
■ Occasionally ■ Frequently



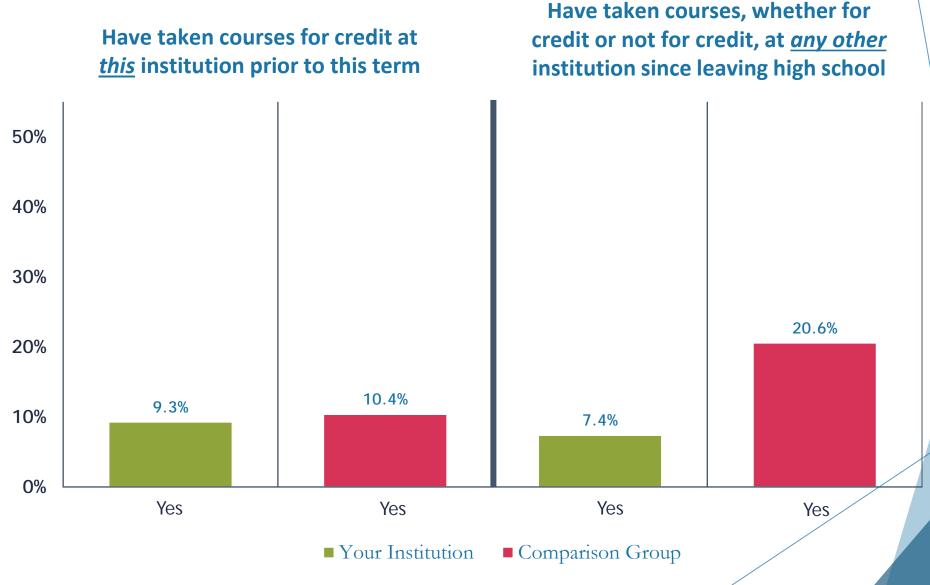
These items illustrate students' academic preparation.

AP Exam Scores

On how many AP exams did you score a 3 or higher?



Previous College Coursework





Expectations for College: Major and Career

Understanding students' intended majors and career aspirations helps them plot an intentional and meaningful course of study.

Intended Major

Please indicate your intended major.

	UVI	HBCU		UVI	HBCU
Agriculture	3.8%	0.3%	Fine Arts	1.9%	3.8%
Biological Sciences	17.0%	8.8%	Mathematics or Computer Science	1.9%	2.9%
Business	22.6%	15.5%	Physical Science	3.8%	1.2%
Education	0.0%	3.3%	Social Science	9.4%	16.2%
Engineering	0.0%	2.7%	Justice and Security	3.8%	4.0%
English	0.0%	0.7%	Library Science	0.0%	0.0%
Health Professions	28.3%	27.9%	Other Non-technical	0.0%	5.0%
History or Political Science	1.9%	3.2%	Undecided	3.8%	3.1%
Arts & Humanities	1.9%	1.4%			

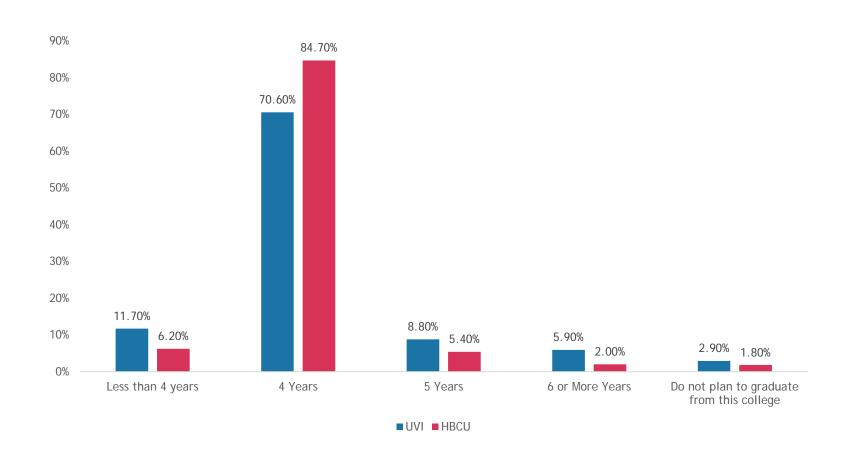
Intended Career

Please indicate your intended career.

	UVI	HBCU		UVI	нвси
Artist	3.9%	5.5%	Homemaker/Stay-at-Home Parent	0.0%	0.1%
Business	17.6%	16.4%	IT Professional	3.9%	3.3%
Business (Admin Assistant)	0.0%	0.3%	Lawyer	0.0%	6.0%
Clergy	0.0%	0.0%	Military	3.9%	0.3%
Educators	2.0%	2.7%	Nurse	13.7%	15.1%
Education Administrator	0.0%	0.7%	Research Scientist (e.g., Biologist, Chemist, Physicist)	13.7%	2.2%
Doctor (MD, DDS, or DVM)	5.9%	10.1%	Social/Non-Profit Services	0.0%	2.8%
Engineer	2.0%	1.7%	Skilled Worker (e.g., Plumber, Electrician, Construction)	0.0%	1.0%
Farmer or Forester	2.0%	0.3%	Other Choice	9.8%	10.7%
Health Professional	13.7%	15.9%	Undecided	7.8%	4.5%

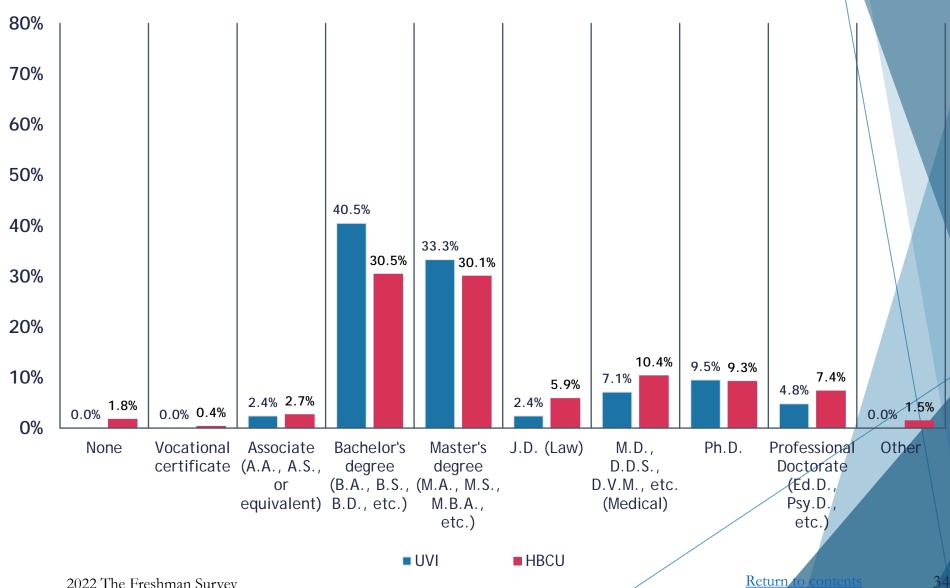
Time-to-Degree

How many years do you expect it will take you to graduate from this college?



Degree Aspirations

What is the highest academic degree that you intend to attain?



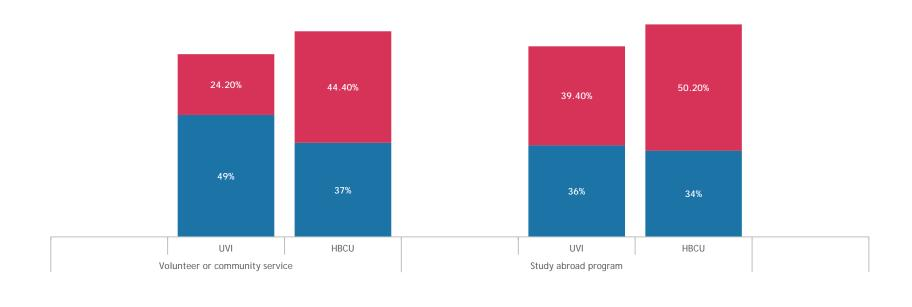
Expectations for College Life

Understanding students' expectations helps provide opportunities for students to grow intellectually, interpersonally, and affectively.



Civic & Campus Engagement

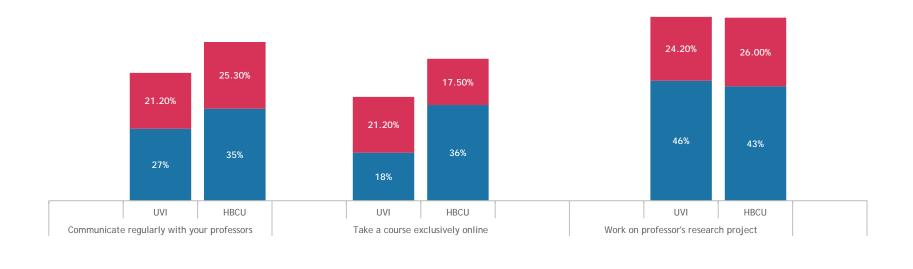
What is your best guess as to the chances that you will:



■ Some Chance ■ Very Good Chance

Academic Engagement

What is your best guess as to the chances that you will:



■ Very Good Chance

■ Some Chance

Political Behaviors

What is your best guess as to the chances that you will:



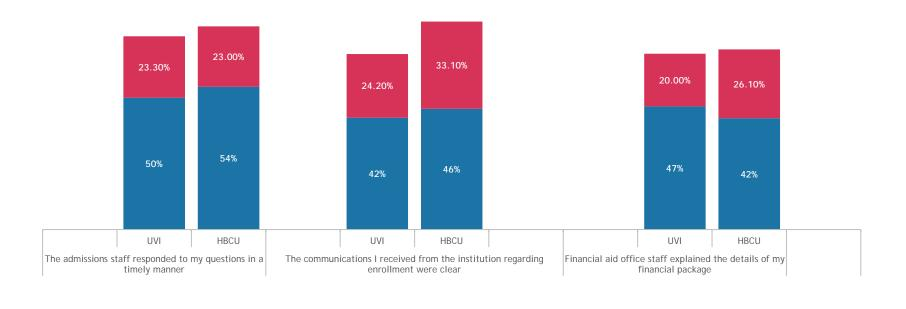
■Some Chance ■ Very Good Chance

Recruitment and Orientation

Examining students' experiences with recruitment and orientation processes can improve future outreach and new student activities.



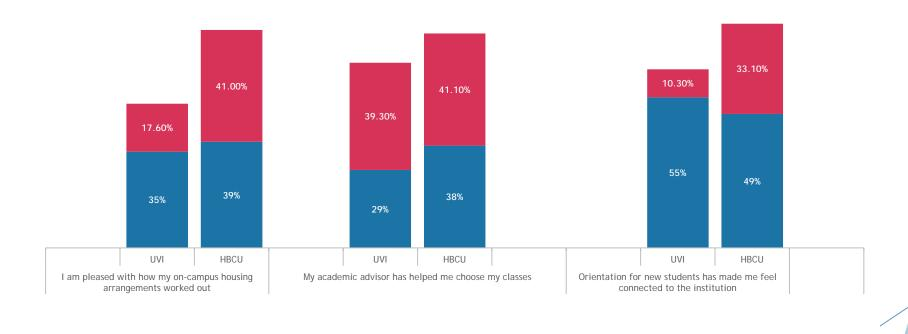
Recruitment and Orientation Rate your agreement with each of the following statements.




■ Somewhat Agree ■ Strongly Agree

Recruitment and Orientation

Rate your agreement with each of the following statements.



■Somewhat Agree ■Strongly Agree

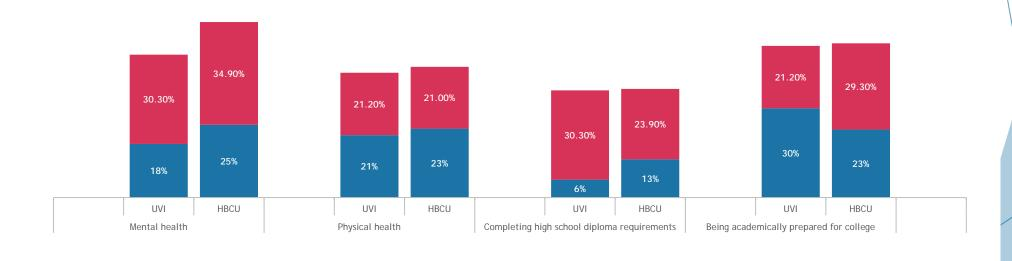


COVID-19 Pandemic

Understanding students' perceptions and experiences during the COVID-19 pandemic is essential.

Sources of Stress

Rate the extent to which each of the following has been a source of stress for you due to the COVID-19 pandemic.



■ To a large extent

2022 The Freshman Survey

■To a very large extent